



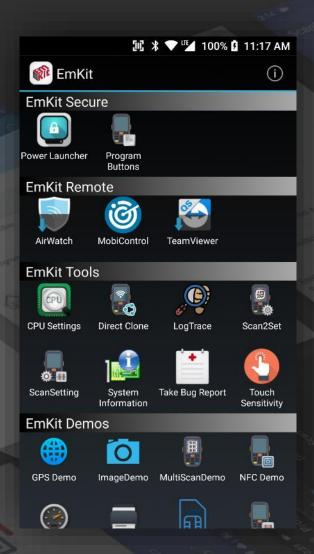


The Enterprise Mobility Kit (EmKit[™]) is Point Mobile's valueadded service kit engineered for the pure benefit of system integrators. Experience software services as intelligent as the ruggedness of our industrial handhelds - fully compatible with all our Android GMS certified devices.





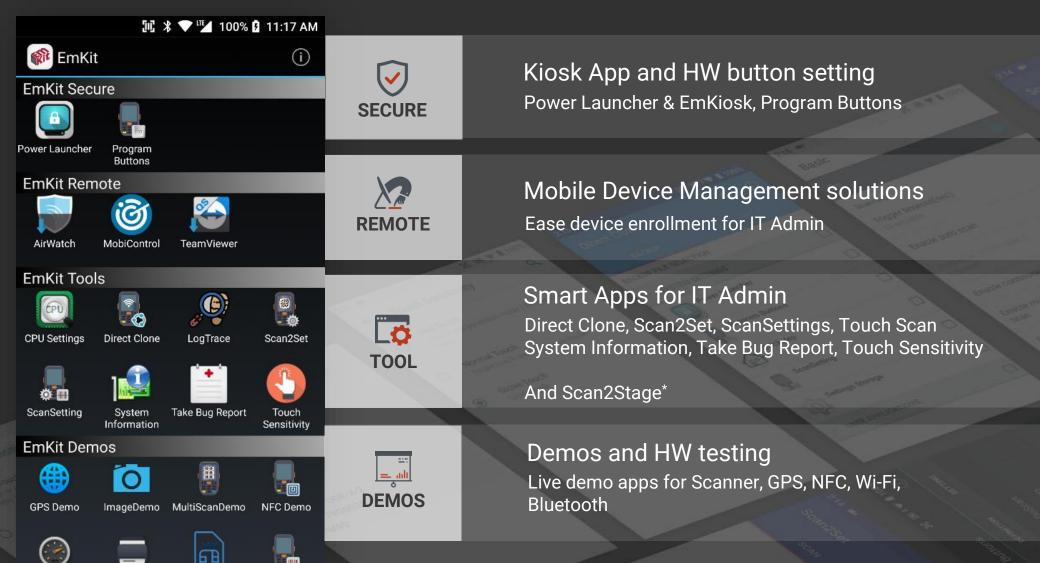












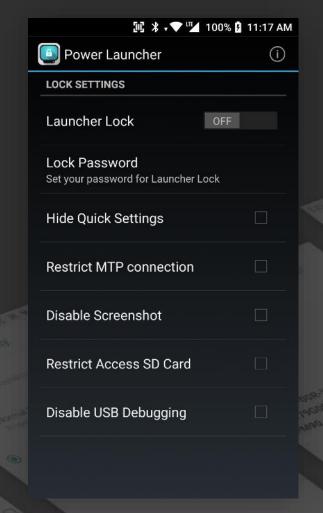


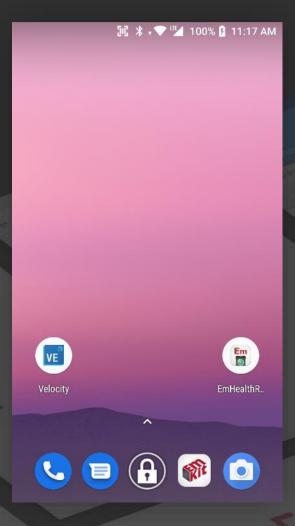
EmKit Secure | Power Launcher & EmKiosk

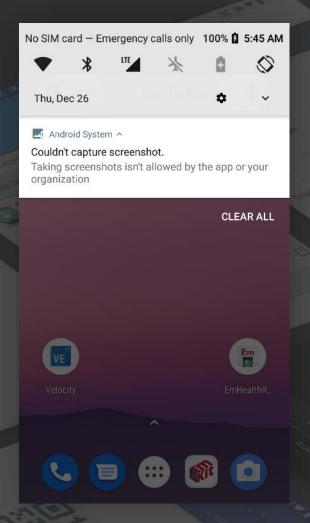


We know IT Admin's concern and provide the solution

EASY Kiosk App, but has many feature control From Android 8.1.0 model, we provide NEXT Kiosk solution – **EmKiosk**











We know IT Admin's concern and provide the solution

Point Mobile provides rich pre-assigned functions Manage all HW buttons (Home, Recent, Back, Volume... even Power Button)

W 34	100% 1 11:17 AM	
R Program Buttons	(i)	
PROPERTIES DEFINITION	ADVANCED	
POWER BUTTON MOD	E	
Double Click	OFF	
Vibration	ON	
Alarm	ON	
Load alarm file path		
Default	Apply	
	301 10	

		100% 5 11:17	AM
KEYCODI	E_HOME		
NoAction			
DoScan			
RightPttKey			
LeftPttKey			
EmergencyK	(ey		
Lock			
BacklightKey	/		
TouchSensit	ivityKey		
BkspKey			
HomeKey			
BackKey			
MenuKey			
Cancel	Default	ок	

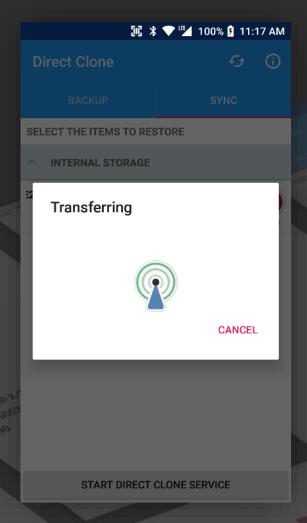


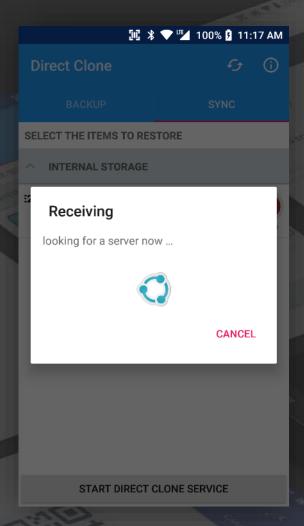


No internet connection but restore the device settings

Master device becomes a file server (Hotspot)
Client PDA communicates and restores the device settings

¥ 2G	LIE	100% 🖟 11:	17 AM
Direct Clone		G	(i)
BACKUP		SYNC	
BACKUP FILE SELECTION			
△ SYSTEM SETTINGS			
CPU Settings			
Launcher3			<u>></u>
Power Launcher			
Program Buttons			>
ScanSetting			>
Settings Storage			<u> </u>
BACKU	JP (4)		



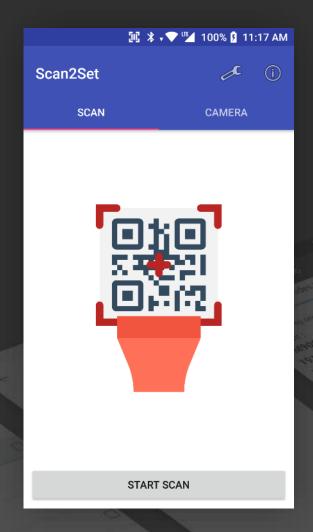


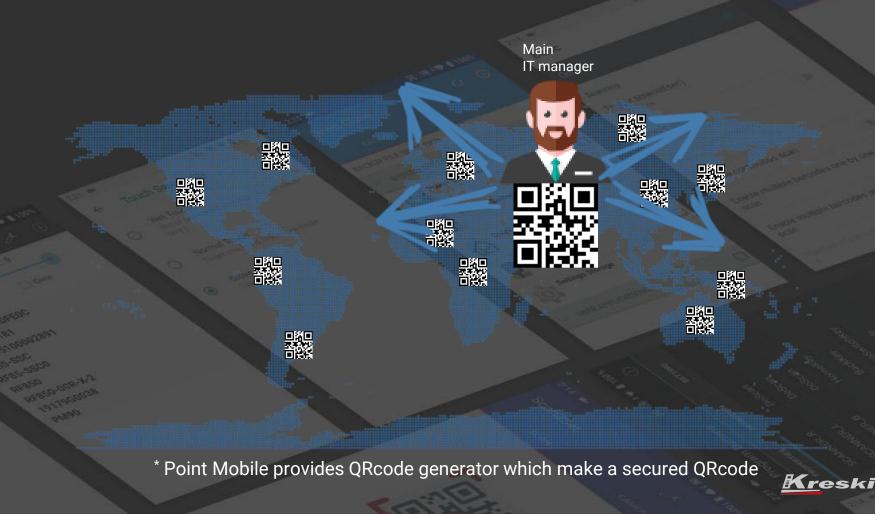




Just read a QR Code for provisioning process

If your organization uses same Wi-Fi SSD, share the QR code This QR Code supports MDM enrollment (SOTI, AirWatch, Android Enterprise enrollment)





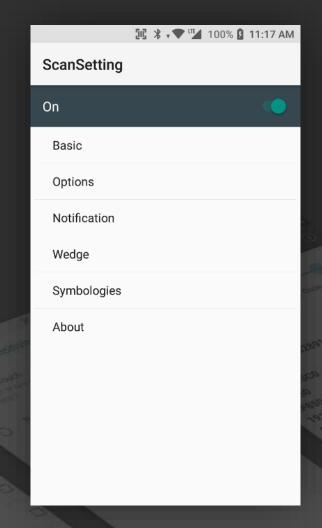




User friendly Scanner setting app

Easy UI and UX

Rich barcode symbology settings for industry



15 *	▼ ^{LTE} 100% § 11:17 AM
Symbologies	
On	
AZTEC	
CODABAR	
CODE 11	
CODE 128	
CODE 39	
CODE 93	
COMPOSITE A/B	
DATAMATRIX	
EAN 8	
ENABLE ALL	DISABLE ALL

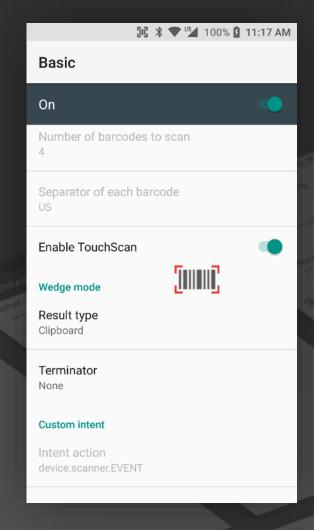
	[i] X	▼ LIE	100% 🛭	11:17 AM
Symbologies -	UPC A	A		
On				
Barcode ID				
Properties				
Send Check Char	acter			\checkmark
Addenda Require	d			
Include Addenda	Separa	ator		~
2-Digit Addenda				
5-Digit Addenda				
Send Num Sys				✓
Convert UPC-A to	EAN-1	3		

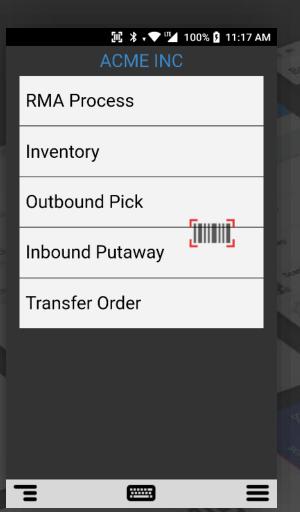




Software Scan trigger

Enable this function in ScanSetting
Just touch the floating button to read barcodes from any app or web browser





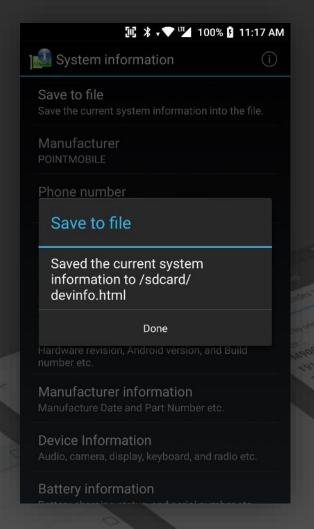


EmKit Tools | System Information



Device Information App

Manufacture date, OS version, HW information, Scanner settings and Device Health information Saved to one file



--- Radio information -----

Bluetooth: QC_WCN3680B, State=Enabled, N

GPS: QC_WCN3680B, State=Enabled

Phone: QC_WTR3925, State=STATE_OUT_OF

WLAN: QC_WCN3680B, State=Enabled, Drive

RFID: PN553

Sensor information -----

Accelerometer: LSM6DS3

Ambient light sensor: RPR0521

Proximity sensor: RPR0521

Gyroscope Sensor: LSM6DS3

Magnetic Field Sensor: AK09918

[Battery Life]

remaining_life=98%

[Battery Charge Count]

charge_discharge_cycle_count=59

[Battery Temperature]

battery_temperature=27.5 C

[System Temperature]

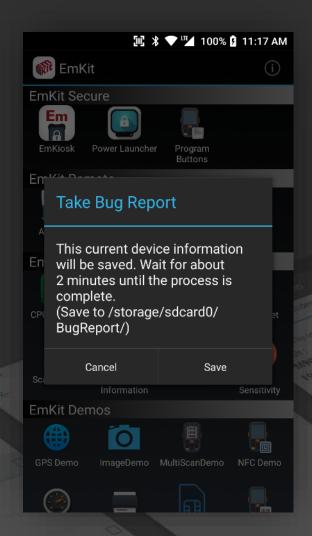






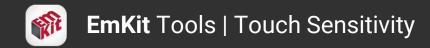
Device Log reporting tool

First step of communication when we review the filed issue



```
4 06:15:38.815 processed=DefaultState org=UninitializedState dest=Uninitial
4 06:15:46.046 processed=DefaultState org=UninitializedState dest=Inactive
4 06:15:47.819 processed=DefaultState org=InactiveState dest=HandshakeState
4 06:15:48.148 processed=DefaultState org=HandshakeState dest=CompletedSta
6 05:56:18.069 processed=DefaultState org=CompletedState dest=Uninitialize
e045a8abc61d86\bugreport-pm85-0PM1.171019.026-2019-12-26-06-59-01.txt (7 hits)
:48.148 processed=DefaultState org=
:29.164 processed=DefaultState org=UninitializedState dest=
:29.456 processed=DefaultState org=
                                  State dest=CompletedState what=147462(0x24006)
:34.408 processed=DefaultState org=DisconnectedState dest=<mark>Handshake</mark>State what=147462(0x24006)
6:34.683 processed=DefaultState org=
                                   State dest=CompletedState what=147462(0x24006)
```







Change the touch screen sensitivity We cover various production line's environment

11	11:17 AM
← Touch Sensitivity	
Wet Touch Wet or rain condition mode (Finger touch only)	0
Normal Touch Finger touch and Stylus pen mode	•
Glove Touch Glove mode	0

元 ≯ ▽ □ 100%	11:17 AM
← Touch Sensitivity	
Wet Touch Wet or rain condition mode (Finger touch only)	•
Normal Touch Finger touch and Stylus pen mode	0
Glove Touch Glove mode	0





Super handy PC tool for IT Admin

Change system settings Install apk files with full permission. Disallow App download and update from Google Play

🕉 Scan2Stage		- □ ×
File QRcode generator Help		
Configuration File Name:		
ScheduleGMSPackageManagerOS UpdateDevice SettingWireless & NetworkWi-Fi SettingEthernet SettingsPhone SettingsSystemButton SettingsDate & TimeScreen Lock	Schedule: Please make a task list which applied to the device. You may change the task list orders and also run the task list in specific time. Apply in specific time Date 2019–12–26 Time 11:17 Sync schedule with server Mon Tue Wed Thu Fri Sat Sun (Multi Check) Time 06:00 Random Sync Time + 5 min File URL https://www.dropbox.com/s/gowni4k7zrqtk0h/Sync.json?dl=1	
Scanner SettingBasicOptionsNotificationWedgeSymbologiesEmSolutionEmKiosk	B-FILE_COPY B-APP_INSTALL B-APP_INSTALL B-APP_INSTALL C-APPLY_SETTING C-Apply Scanner Setting C-APPLY_EMKIOSK C-Enable ADD TASK ADVANCED ACTION ADD DELAY DELETE	
	APPLY_SETTING MODIFY	







Super handy PC tool for IT Admin

Open the box and start the device provisioning process by simply reading a QR code from Scan2Stage PC tool

QRcode reading



Staging













Live demo apps for HW functions

*Some of demo app are only available for specific hardware featuring integrated SKU (Stock Keeping Unit)

